### **Richmond Ranch**

2525 Richmond Road • Texarkana, TX 75503







#### PROPERTY HIGHLIGHTS



- 1,000,000 SF+ of retail space in a prime location with EXCELLENT freeway visibility.
- Anchored by Target, Office Depot, & Kohl's.
- Daily Traffic Counts: Interstate 30: 81,740 vehicles per day Richmond Road: 21,820 vehicles per day
- Area retailers include Bed Bath & Beyond, Best Buy, Shoe Carnival, Old Navy, T.J. Maxx, and Best Buy.

Jerry Brewer 903-793-2666 jerry@amreal.com



	-			
Unit	Tenant	SF		
1	AT&T	2,600		
2	Leslie's Pool	3,048		
	Supply			
3	H&R Block	2,400		
4	Catherine's	3,991		
5	Dressing Gaudy	3,600		
6	Sally Beauty	1,500		
	Supply			
7	Eye Mart	1,800		
8	Payless	2,800		
	ShoeSource			
9	Cici's Pizza	4,600		
10	AVAILABLE	2,128		
11	SportsClips	1,280		
12	Q Nail & Spa	1,600		
13	Ace Cash Express	1,200		
14	TCBY	2,000		
15	AVAILABLE	1,440		
16	Starbucks	1,752		




# Property Photos

Richmond Ranch 2525 Richmond Road | Texarkana, TX 75503

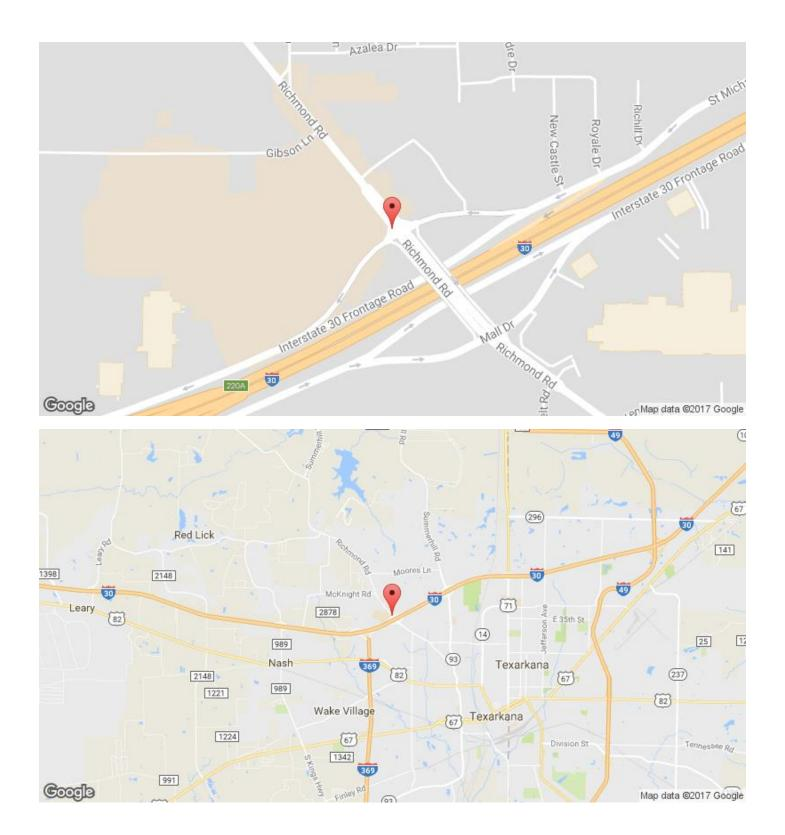


Overhead and Nearby Businesses



## **Location Map**

Richmond Ranch 2525 Richmond Road | Texarkana, TX 75503

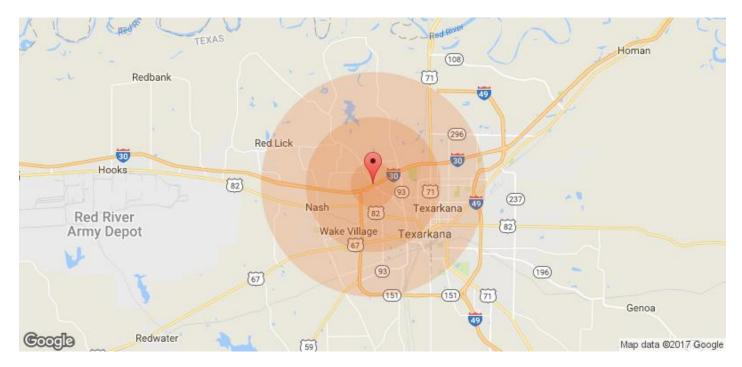




All information furnished regarding property for sale, rental or financing is from sources deemed reliable, but no warranty or representation is made as to the accuracy thereof and same is submitted subject to errors, omissions, change of price, rental or other conditions, prior sale, lease or financing or withdrawal without notice. No liability of any kind is to be imposed on the broker herein.

## Demographics

Richmond Ranch 2525 Richmond Road | Texarkana, TX 75503



Population Characteristic	1 Mile	3 Mile	5 Mile	Household Income	1 Mile	3 Mile	5 Mile
Ages 0-4	298	2,180	3,904	Median Household Income	\$44,003	\$44,375	\$40,643
Ages 5-9	378	2,971	5,273	< \$10000	266	1,793	3,254
Ages 10-14	351	2,869	4,940	\$10000-\$14999	51	887	1,989
Ages 15-19	352	2,832	4,824	\$15000-\$19999	162	665	1,631
Ages 20-24	343	2,616	4,566	\$20000-\$24999	212	1,020	1,613
Ages 25-29	332	2,438	4,379	\$25000-\$29999	173	1,104	1,755
Ages 30-34	333	2,297	4,217	\$30000-\$34999	93	736	1,435
Ages 35-39	343	2,260	4,211	\$35000-\$39999	171	846	1,337
Ages 40-44	342	2,278	4,228	\$40000-\$44999	315	965	1,552
Ages 45-49	347	2,437	4,426	\$45000-\$49999	70	695	1,458
Ages 50-54	312	2,376	4,252	\$50000-\$60000	190	1,340	2,581
Ages 55-59	295	2,211	3,969	\$60000-\$74000	264	1,673	2,623
Ages 60-64	251	1,931	3,446	\$75000-\$99999	152	1,349	2,242
Ages 65-69	205	1,547	2,799	\$100000-\$124999	39	899	1,618
Ages 70-74	159	1,186	2,171	\$125000-\$149999	34	380	575
Ages 75-79	118	869	1,603	\$150000-\$199999	46	479	707
Ages 80-84	85	589	1,094	> \$200000	10	331	416
Race Characteristic	1 Mile	3 Mile	5 Mile	Characteristic Housing	1 Mile	3 Mile	
Non Hispanic White	2,930	22,678	39,779	Housing Units	1,994	15,208	
Population Black	1,685	12,105	23,254	Occupied Housing Units	1,823	13,710	
Population Am In/AK Nat	3	26	60	Owner Occupied Housing Units	665	7,461	
				Renter Occupied Housing Units	1,158	6,249	
				Vacant Housing Units	171	1,498	



All information furnished regarding property for sale, rental or financing is from sources deemed reliable, but no warranty or representation is made as to the accuracy thereof and same is submitted subject to errors, omissions, change of price, rental or other conditions, prior sale, lease or financing or withdrawal without notice. No liability of any kind is to be imposed on the broker herein.